Category 5e EZ Modular Connector, 10 Pack

Package Includes:

A. CAT 5e EZ Module, 10 Pieces B. Wiring Cap, 10 Pieces



Features and Benefits

- CAT 5e rated connectors provide excellent performance for data networks requiring maximum speed and bandwidth.
- PCB technology provides maximum performance and superior signal quality.
- Enhanced crosstalk cancellation reduces return loss and improves performance by rejecting noise and unwanted signals.
- Exceeds ANSI/TIA-568.2-D requirements for permanent, channel link and component performances.
- Engineered to provide 110 IDC termination reducing installation time
- Pair-to-Pair wiring for easy termination and best performance
- Includes an integrated TIA-568A/B color wiring diagram
- Backwards compatible to all lower rated category components Compatible with most IC107 faceplates, inserts, surface mount boxes, and blank patch panels.*
- Used with ICC Category 5e ICPCSP series patch cords, JackEasy™ Termination Tool
- ICACSPDTEH, and 110 punch down tool ICACSPDT00
- Available in White, Blue, Orange, Ivory, Black & Yellow
- UL 1863 compliant
- Country Of Origin: Tawian
- **TAA Compliant**

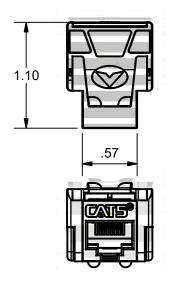
Check faceplates, inserts, surface mount boxes, bezel, or blank patch panel part for compatibility

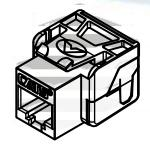
Part No: IC107E5TXX

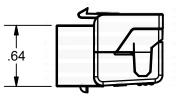
Rev: B icc.com I cs@icc.com

Page 1 of 2











WIRING DIAGRAM

CAT 5e Connecting Hardware Requirements										
Frequency (MHz)	1.0	4.0	8.0	10.0	16.0	20.0	25.0	31.25	62.5	100
NEXT Loss (dB)	65.0	65.0	64.9	63.0	58.9	57.0	55.0	53.1	47.1	43.0
FEXT Loss (dB)	75.1	63.1	57.0	55.1	51.0	49.1	47.1	45.2	39.2	35.1
RETURN Loss (dB)	35.0	35.0	35.0	35.0	35.0	34.0	32.0	30.1	24.1	20.0
Insertion Loss (dB)	0.10	0.10	0.10	0.10	0.20	0.20	0.20	0.20	0.30	0.40

NOTE: UNLESS OTHERWISE SPECIFIED

CAT 5e Module:

A. Electrical:

I. Current Rating: 1.5 AMPS

II. Insulation Resistance: 500 MOHMS Min III. Contact Resistance: 20 MOHMS Max

IV. DC Resistance: 0.1 OHM Max

B. Mechanical:

I. Insertion & Contact Force

II. Plug Insertion Life: 750 Cycles Min

III. Plug & Jack Contact Force: 100 Grams Min

C. Using FCC approved plug

I. Plug Retention Force: 50N (11 LBS) for 60s ± 5s

II. Temperature: -40° to 150°F (-40° to 68°C)

D. Physicals:

I. Housing: High Impact, Flame Retardant Plastic, UL 94V-0

II. Jack Wiring: Phosphor Bronze Alloy Plated with 50 µin of Gold over 70~100 µin of Nickel

III. Connector: Insulation Displacement Connector (IDC)

a. Accepts 22~24 AWG Solid Wire

a. Accepts 22~24 AVVG Solid VVIIIE

E. Colors: XX: WH-White, BL-Blue, OR-Orange, IV-Ivory, BK-Black, YL-Yellow US FILE NO. 125268



Part No: IC107E5TXX

Rev: B icc.com I cs@icc.com

Page 2 of 2

