Category 6A HD Modular Connector, 10 Pack

Package Includes:

A. CAT 6A module, 10 PiecesB. Wiring Cap, 10 Pieces



Features and Benefits

- CAT 6A rated connectors provide excellent performance for data networks requiring maximum speed and bandwidth.
- PCB technology provides maximum performance and superior signal quality.
- Enhanced crosstalk cancellation reduces return loss and improves performance by rejecting noise and unwanted signals.
- Exceeds ANSI/TIA-568.2-D requirements for permanent, channel link and component performances.
- Engineered to provide 110 IDC termination reducing installation time
- Includes an integrated TIA-568A/B color wiring diagram
- Backwards compatible to all lower rated category components
- Compatible with IC107 faceplates, inserts, surface mount boxes, and blank patch panels
- Used with JackEasy[™] Termination Tool ICACSPDTEH, and 110 punch down tool ICACSPDT00
- Available in White, Blue, Black, Orange & Yellow
- UL 1863 compliant
- Country Of Origin: Taiwan
- TAA Compliant

Note:

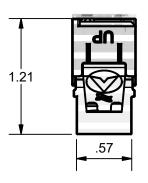
Check faceplates, inserts, surface mount boxes, bezel, or blank patch panel part for compatibility

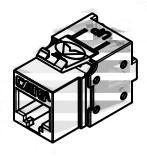
Part No: IC107GATXX

Rev: B icc.com I cs@icc.com

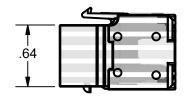
Page 1 of 2













CAT 6A Connecting Hardware Requirements															
Frequency (MHz)	1.0	4.0	8.0	10.0	16.0	20.0	25.0	31	62	100	200	250	300	400	500
NEXT Loss (dB)	75.0	75.0	75.0	74.0	69.9	68.0	66.0	64.1	58.1	54.0	48.0	46.0	42.9	37.9	34.0
FEXT Loss (dB)	75.0	71.1	65.0	63.1	59.0	57.1	55.1	53.2	47.2	43.1	37.1	35.1	33.6	31.1	29.1
RETURN Loss (dB)	35.0	30.0	30.0	30.0	30.0	30.0	30.0	30.0	30.0	28.0	22.0	20.0	18.5	16.0	14.0

NOTE: UNLESS OTHERWISE SPECIFIED

- 1. Certification:
 - A. Meets ANSI/TIA-568.2-D (500MHz)
- 2. Environmental Condition:
 - A. Storage: -40 To +70°C
 - B. Operation: -10 To +60°C
- 3. Electrical:
 - A. Electrical Insulation Resistance: 500 M Ω Min @ 100V DC
 - B. Dielectric Withstanding Voltage: 1000V DC or AC Peak Contact To Contact @ 60Hz For 1 Minute
 - C. Spring Wire Contact Resistance: 20 MΩ Max
 - D. IDC Contact Resistance: 2.5 MΩ Max
- Mechanical:
 - A. Retention: 50N (11 LBF) For 60s +/.5s
 - B. Insertion/Extraction Life: 750 Cycles Min.
- 5. CAT 6A Module:
 - A. Material:
 - I. Housing: High Impact, Flame Retardant Plastic, UL 94V-0
 - II. Jack Wiring: Phosphor Bronze Alloy Plated with 50 μin of Gold over 70~100 μin of Nickel
 - III. Connector: Insulation Displacement Connector (IDC)
 - IV. Accepts 22~24 AWG Solid Wire
 - V. Colors: XX: WH-White, BL-Blue, BK-Black, OR-Orange, YL-Yellow
- 2. Shielded Wire Cap:
 - A. Material: High-Impact, Flame Retardant Plastic, UL 94V-0
 - B. Color: Black

Part No: IC107GATXX

Page 2 of 2

Rev: B

icc.com I cs@icc.com





WIRING DIAGRAM