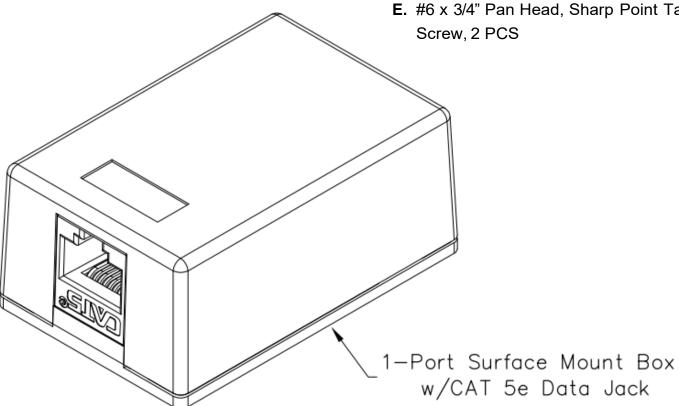
## 1 Port Surface Mount Box With 8P8C CAT 5e EZ Jack

## Package Includes:

- A. Surface Mount Box Cover, 1 PC
- B. Surface Mount Box Base, 1 PC
- C. 8P8C Cat 5e Jack, 1 PC
- **D.** Double Sided Adhesive Strip, 1 PC
- E. #6 x 3/4" Pan Head, Sharp Point Tapping Screw, 2 PCS



## **Features and Benefits**

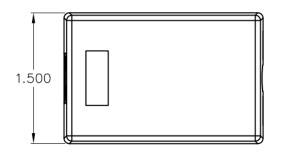
- Provides a clean modular surface mount outlet solution of voice, data, and other communication needs to the work area for commercial or residential applications
- · Multiple mounting options including adhesive backing and screws
- · Recessed area for ID label
- Rugged and durable construction
- Available in ivory and white
- Country Of Origin: Taiwan
- TAA Compliant

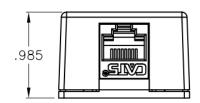
Part No: IC625S51XX


Page 1 of 2

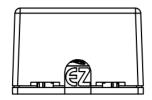
888-ASK-4ICC icc.com csr@icc.com Rev: A











## NOTE: UNLESS OTHERWISE SPECIFIED

- 1. MATERIAL:
  - A. SURFACE MOUNT BOX: ABS, UL 94V-0
  - B. CAT 5E MODULE: HIGH IMPACT, FLAME RETARDANT PLASTIC, UL 94V-0
- 2. COLOR: XX: IV-IVORY, WH-WHITE
- 3. CAT 5E MODULE:
  - A. ELECTRICAL:
    - i. CURRENT RATING: 1.5 AMPS
    - ii. INSULATION RESISTANCE: 500 MOHMS MIN
    - iii. CONTACT RESISTANCE: 20 MOHMS MAX
    - iv. DC RESISTANCE: 0.1 OHM MAX
    - v. TRANSMISSION PERFORMANCE EXCEEDS CATEGORY 5E CONNECTING HARDWARE REQUIREMENTS SPECIFIED IN TIA/EIA-568-B.2 WHEN USED WITH COMPATIBLE HORIZONTAL CABLE
  - B. MECHANICAL:
    - i. PLUG INSERTION LIFE: 750 CYCLES MIN
    - ii. PLUG & JACK CONTACT FORCE: 100 GRAMS MIN USING FCC APPROVED PLUG
    - iii. PLUG RETENTION FORCE: 30 LBS MIN
    - iv. TEMPERATURE: -40° TO 150° F (-40° TO 68° C)
  - C. PHYSICALS:
    - JACK WIRING: 50 MICRO INCHES OF GOLD OVER 100 INCHES OF NICKEL
    - ii. CONNECTOR: INSULATION DISPLACEMENT CONNECTOR (IDC) ACCEPTS

CATEGORY 5e CONNECTING HARDWARE REQUIREMENTS										
FREQUENCY (MHz)	1.0	4.0	8.0	10.0	16.0	20.0	25.0	31.25	62.5	100
NEXT LOSS (db)	65.0	65.0	64.9	63.0	58.9	57.0	55.0	53.1	47.1	43.0
FEXT LOSS (db)	75.1	63.1	57.0	55.1	51.0	49.1	47.1	45.2	39.2	35.1
RETURN LOSS (db)	35.0	35.0	35.0	35.0	35.0	34.0	32.0	30.1	24.1	20.0
INSERTION LOSS(db)	0.10	0.10	0.10	0.10	0.20	0.20	0.20	0.20	0.30	0.40

2 ORANGE
1 WHITE/ORANGE
3 WHITE/GREEN
5 WHITE/BLUE
4 BLUE
6 GREEN

BROWN

7 WHITE/BROWN

T568B WIRING

2 GREEN
1 WHITE/GREEN
3 WHITE/ORANGE
5 WHITE/BLUE
4 BLUE
6 ORANGE
8 BROWN
7 WHITE/BROWN

T568A WIR**I**NG

Part No: IC625S51XX

Rev: A Page 2 of 2 I 888-ASK-4ICC icc.com csr@icc.com

